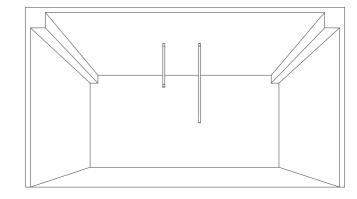


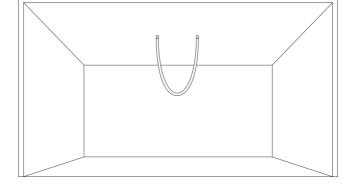
Installation Manual

NNR25 Vertical ceiling mounted accessories V1.1



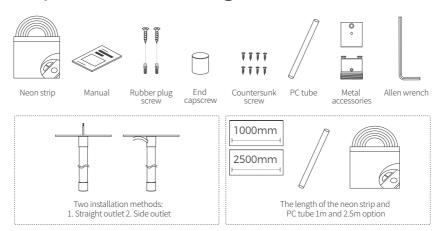
Single Ended



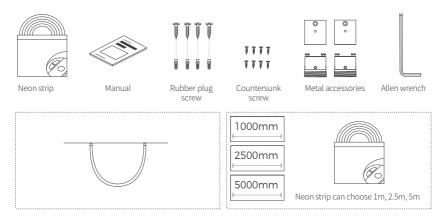


Please read this manual carefully before installation, and install the product in the correct way. Please keep it after reading, so that all users of this product can check it at any time.

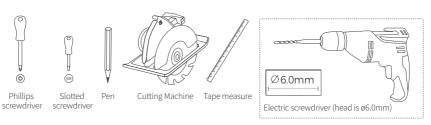
Prepare materials- Single Ended



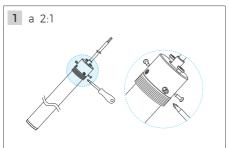
Prepare materials- Double Ended

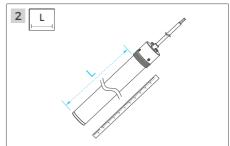


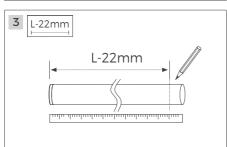
% Installation tools

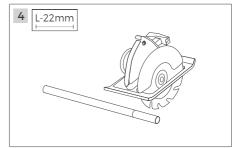


☐ Installation Steps



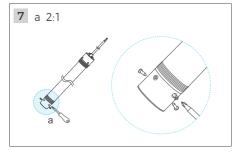


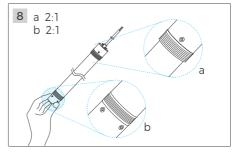




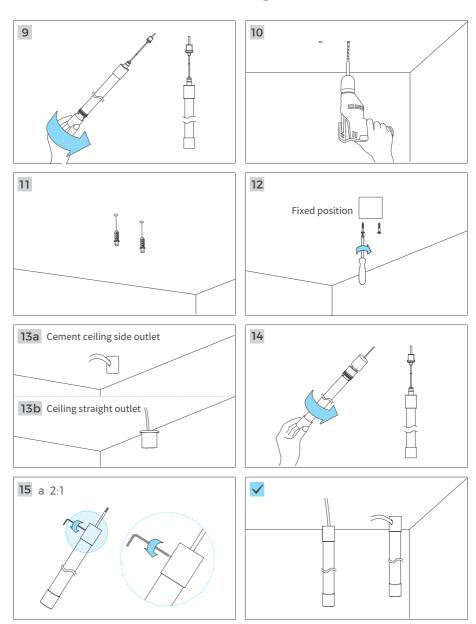




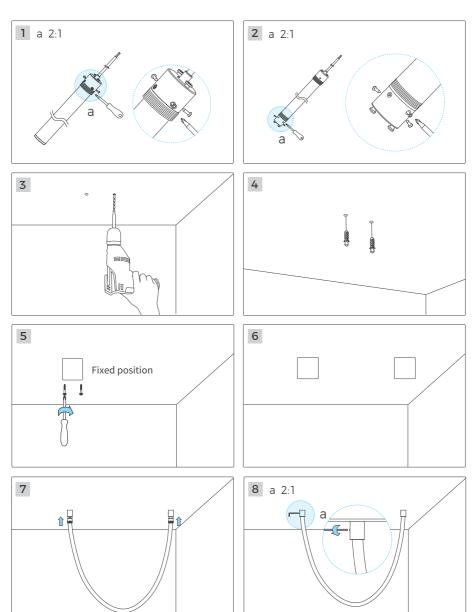




Installation Steps - Single Ended



🔄 Installation Steps - Double Ended



Parameters

Code	Wire length	Load bearing	Outlet	Adaptation model
AS-NNR25VCC-1000	2M	4kg	Side/ Top	NNR25-XXCSN050CC0100
AS-NNR25VCC-2500	2М	4kg	Side/ Top	NNR25-XXCSN050CC0250
				NNR25-XXCSN050CC0100
AS-NNR25VCC-XX-2	/	4kg	Side/ Top	NNR25-XXCSN050CC0250
				NNR25-XXCSN050CC0500



Tel: +86-755-2923-1888
E-mail: colors@colorsled.com
Web: www.colorsled.com

Add: Building A5, Qixing Wisdom Park, Shiyan Youth Road,

Bao'an District, Shenzhen, China

